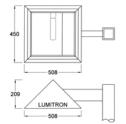
LMRW - 30

Street Light / Area Light - IP 55

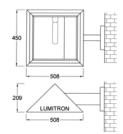
An extinctive design range of premium street lantern offering efficient lighting for safe and comfortable driving. Lumitron's LMRW-30, is designed to accept wide range of discharge lamps. Thanks to its unique shape and form. It provides elegant appearance, aesthetically suitable for prestigious projects. Ideal for major traffic roads, residential streets, arenas, modern architectural environments. Recommended mounting height of 4000-7000 mm.

Specifications

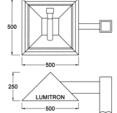
- Housing: corrosion resistant, die cast aluminium alloy.
- UV stabilized polyester powder coat finish in White, Black, Silver.
- Reflector: anodized aluminium reflector.
- Diffuser: heat resistant, safety tempered glass lens.
- Lampholder: porcelain E27 or E40, 5 KV pulse rating.
- Sealed with silicone rubber gasket.
- Control Gear: Lumitron fixtures are standard with P.F corrected system. Lumitron employs only super-imposed ignitor (where required) to avoid ballast failures during ends of lamp life.
- High voltage, heat-resistant cable employed where applicable.
- Protection level IP55 dust-proof and jet-proof.
- Conforming to DIN, VDE, IEC Class I Electrical.



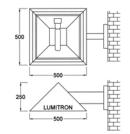
Type A for Streetlight



Type A for Wall Mounting

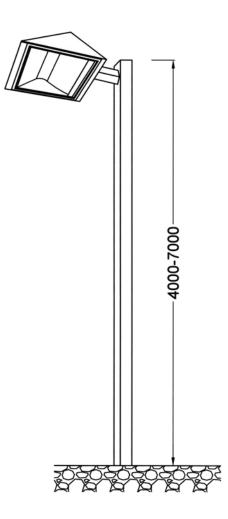


Type B for Streetlight



Type B for Wall Mounting





Ordering Information

| Lumitron Ref. | Lamp Type | Lumens | ССТ. (К) | Base | Remark |
|----------------|-----------|--------|-------------|------|---|
| LMRW-30-150HPS | HPS 150W | 14,500 | 2,000 | E40 | Recheck lumen with lamp catalog.Mounting option:StreetlightWall mounting |
| LMRW-30-250HPS | HPS 250W | 27,000 | 2,000 | E40 | |
| LMRW-30-100MH | MH 100W | 8,500 | 3,200-4,000 | E27 | |
| LMRW-30-150MH | MH 150W | 14,250 | 3,200-4,000 | E27 | |
| LMRW-30-250MH | MH 250W | 21,000 | 4,000-6,000 | E40 | |
| | | | | | |